

Opioid-Related Data

Anne Arundel County, Excluding City of Annapolis Data as of July 28, 2020

Note: The data in this report are preliminary pending Office of the Medical Examiner review and may fluctuate week to week as toxicology reports



5 468

2020 TOTAL OVERDOSES

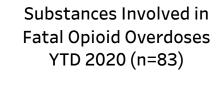
This is a 6.1% increase from the 441 overdoses YTD 2019.

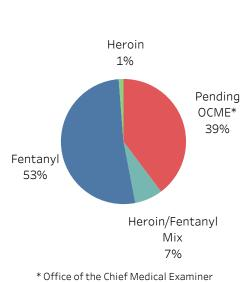


2020 FATAL OVERDOSES

This is a 9.2% increase from the 76 fatal overdoses YTD 2019.

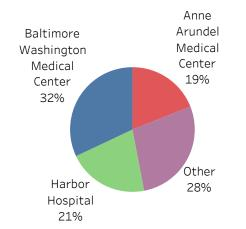
> Source: Anne Arundel County Police Department



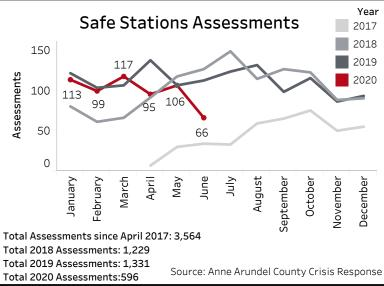


Source: Anne Arundel County Police Department

Hospital Encounters for Opioid-Related Diagnoses** YTD 2020 (n= 291)



**Diagnoses include any Anne Arundel County resident ED visit related to opioid use other than overdose, e.g., withdrawal symptoms, mental health co-occurring disorders, and infections from intravenous opioid use. Source: Electronic Surveillance System for the Early Notification of Community-Based Epidemics. Maryland Department of Health



According to the 2018 National Survey on Drug Use and Health, nearly 9% of youth got the prescription pain relievers they misused by taking them from a relative or friend without asking. She gets her hair from her mom. Her eyes

> from her dad. And her drugs from her grandma's medicine cabinet.

BE AWARE. DON'T SHARE

AAHealth.org/MEDS 410-222-6724



