

## **Opioid-Related Data**

Anne Arundel County, Excluding City of Annapolis
Data as of June 9, 2020

Note: The data in this report are preliminary pending Office of the Medical Examiner review and may fluctuate week to week as toxicology reports



**5** 342

## 2020 TOTAL OVERDOSES

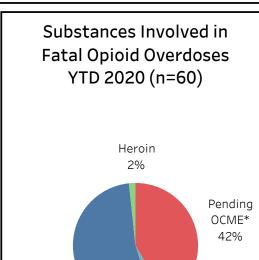
This is a 4.3% increase from the 328 overdoses YTD 2019.



## 2020 FATAL OVERDOSES

This is a 1.7% increase from the 59 fatal overdoses YTD 2019.

Source: Anne Arundel County
Police Department



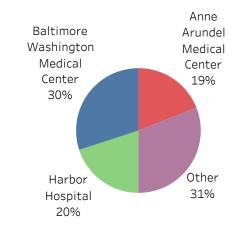


Source: Anne Arundel County Police Department

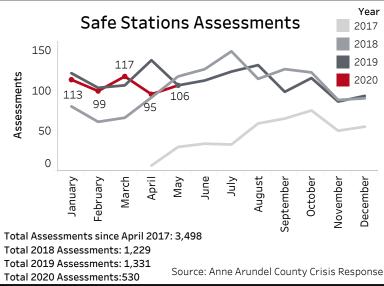
Heroin/Fentanyl

Fentanyl 53%

## Hospital Encounters for Opioid-Related Diagnoses\*\* YTD 2020 (n= 216)



\*\*Diagnoses include any Anne Arundel County resident ED visit related to opioid use other than overdose, e.g., withdrawal symptoms, mental health co-occurring disorders, and infections from intravenous opioid use. Source: Electronic Surveillance System for the Early Notification of Community-Based Epidemics. Maryland Department of Health



According to the 2018 National Survey on Drug Use and Health, nearly 9% of youth got the prescription pain relievers they misused by taking them from a relative or friend without asking.

She gets her hair from her mom.

Her eyes from her dad.

And her drugs

BE AWARE. DON'T SHARE.

AAHealth.org/MEDS 410-222-6724



from her grandma's

medicine cabinet.

