

Opioid-Related Data

Anne Arundel County, Including City of Annapolis Data as of August 27, 2019

Note: The data in this report are preliminary pending Office of the Medical Examiner review and may fluctuate week to week as toxicology reports



596

2019 TOTAL OVERDOSES

This is a 20.1% decrease from the 746 overdoses YTD 2018.

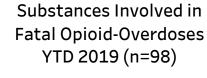


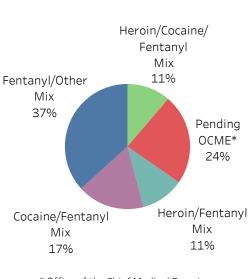
98

2019 FATAL OVERDOSES

This is a 22.2% decrease from the 126 fatal overdoses YTD 2018.

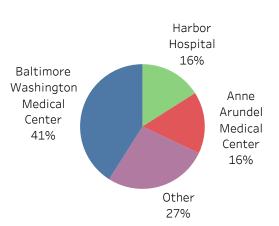
Source: Anne Arundel County Police Department





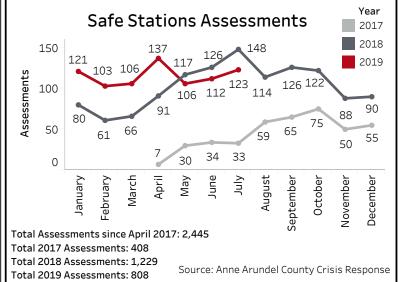
* Office of the Chief Medical Examiner Source: Anne Arundel County Police Department

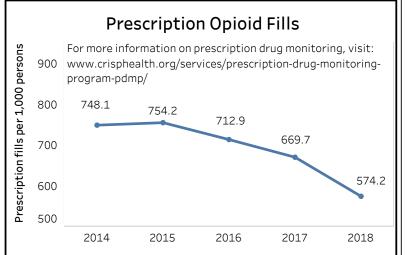
Hospital Encounters for Opioid-Related Diagnoses** YTD 2019 (n= 474)



**Diagnoses include any Anne Arundel County resident ED visit related to opioid use other than overdose, e.g., withdrawal symptoms, mental health co-occurring disorders, and infections from intravenous opioid use.

Source: Electronic Surveillance System for the Early Notification of Community-Based Epidemics. Maryland Department of Health





Source: Prescription Drug Monitoring Program, 2014-2018. Maryland Department of Health via CRISP Opioid Indicators Dashboards, August 13, 2019

