

Opioid-Related Data

Anne Arundel County, Including City of Annapolis Data as of August 20, 2019

Note: The data in this report are preliminary pending Office of the Medical Examiner review and may fluctuate week to week as toxicology reports



580

2019 TOTAL OVERDOSES

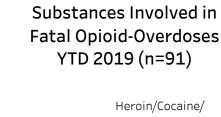
This is a 20.7% decrease from the 731 overdoses YTD 2018.

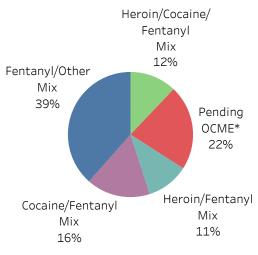


2019 FATAL OVERDOSES

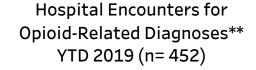
This is a 26.0% decrease from the 123 fatal overdoses YTD 2018.

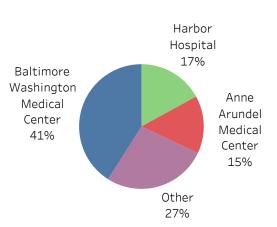
Source: Anne Arundel County
Police Department



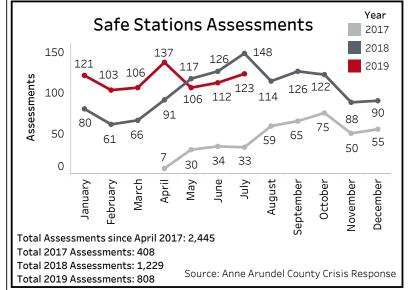


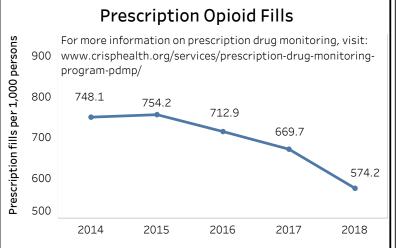
* Office of the Chief Medical Examiner Source: Anne Arundel County Police Department





**Diagnoses include any Anne Arundel County resident ED visit related to opioid use other than overdose, e.g., withdrawal symptoms, mental health co-occurring disorders, and infections from intravenous opioid use. Source: Electronic Surveillance System for the Early Notification of Community-Based Epidemics. Maryland Department of Health





Source: Prescription Drug Monitoring Program, 2014-2018. Maryland Department of Health via CRISP Opioid Indicators Dashboards, August 13, 2019.

