

# **Opioid-Related Data**

Anne Arundel County, Including City of Annapolis Data as of July 30, 2019



### **2019 TOTAL OVERDOSES**

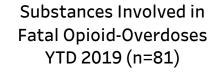
This is a 24.2% decrease from the 687 overdoses YTD 2018.

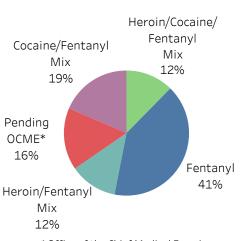


#### **2019 FATAL OVERDOSES**

This is a 30.8% decrease from the 117 fatal overdoses YTD 2018.

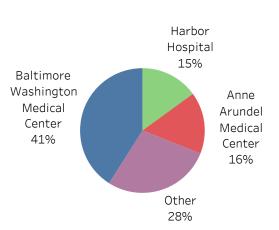
> Source: Anne Arundel County Police Department



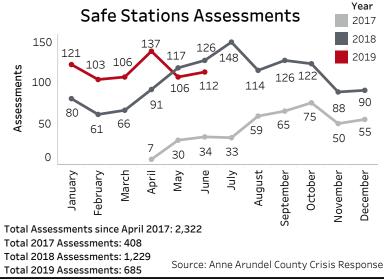


\* Office of the Chief Medical Examiner These data are preliminary and may fluctuate week to week as toxicology reports are obtained. Source: Anne Arundel County Police Department

## **Hospital Encounters for** Opioid-Related Diagnoses\*\* YTD 2019 (n= 408)



\*\*Diagnoses include any Anne Arundel County resident ED visit related to opioid use other than overdose, e.g., withdrawal symptoms, mental health co-occurring disorders, and infections from intravenous opioid use. Source: Electronic Surveillance System for the Early Notification of Community-Based Epidemics. Maryland Department of Health



#### Prescription Opioid Messaging at **Healthcare Providers**

Over time, more county residents have reported seeing information in their doctor's offices and pharmacies regarding the dangers of opioids.

