

## OPIOID-RELATED DATA

## ANNE ARUNDEL COUNTY, INCLUDING CITY OF ANNAPOLIS



660

## 2018 TOTAL OVERDOSES

This is a 1.9% increase from the 648 overdoses YTD 2017.

Source: Anne Arundel County Police Department, as of 7/17/2018



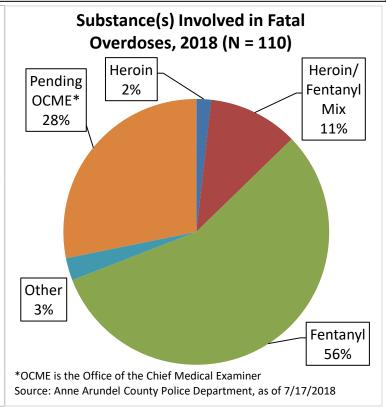
110

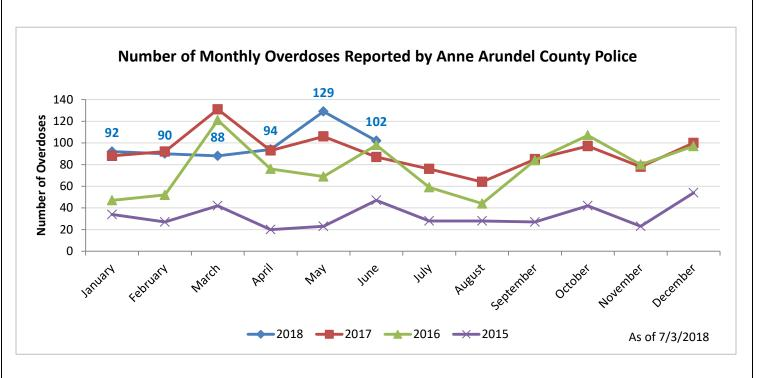
## 2018 FATAL OVERDOSES

This is a 30.9% increase from the 84 fatal overdoses YTD 2017.

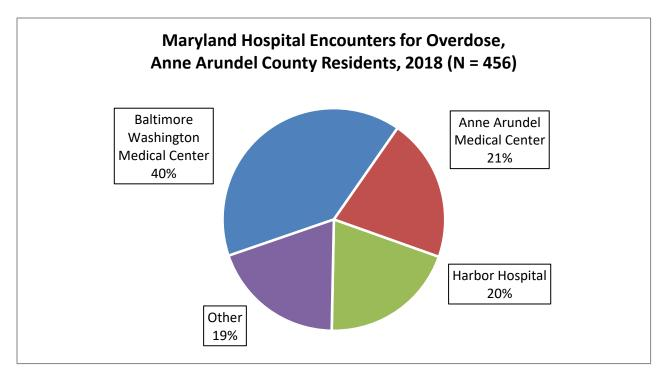
Source: Anne Arundel County Police Department, as of

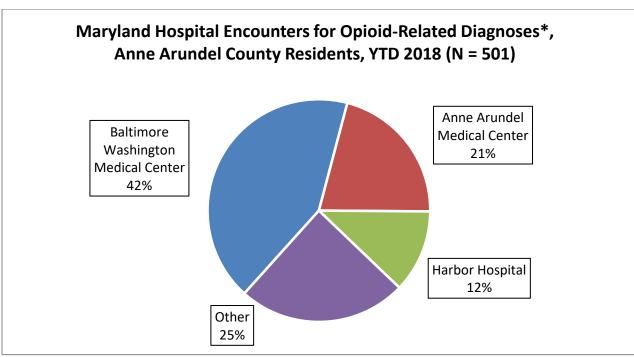
7/17/2018











<sup>\*</sup>These diagnoses include any ED visit related to opioid use other than overdose, e.g., opioid-related withdrawal symptoms, mental health co-occurring disorders with opioid abuse or dependence, and infections resulting from intravenous opioid use.

Source: Electronic Surveillance System for the Early Notification of Community-Based Epidemics (ESSENCE). Maryland Department of Health as of 7/17/2018

NOTE: Data is suppressed with observations less than 11.

