

Opioid-Related Data

Anne Arundel County, Including City of Annapolis
Data as of July 16, 2019



% 490

2019 TOTAL OVERDOSES

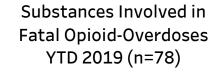
This is a 23.2% decrease from the 638 overdoses YTD 2018.

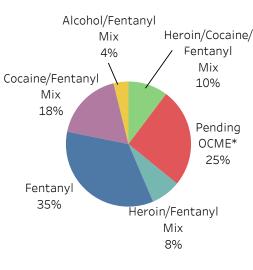


2019 FATAL OVERDOSES

This is a 27.8% decrease from the 108 fatal overdoses YTD 2018.

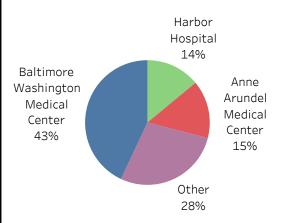
Source: Anne Arundel County
Police Department





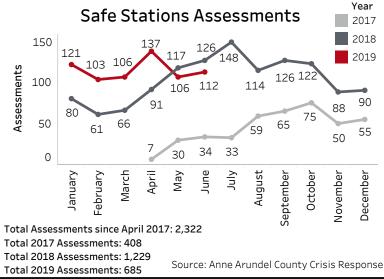
* Office of the Chief Medical Examiner Source: Anne Arundel County Police Department

Hospital Encounters for Opioid-Related Diagnoses** YTD 2019 (n= 384)



**Diagnoses include any Anne Arundel County resident ED visit related to opioid use other than overdose, e.g., withdrawal symptoms, mental health co-occurring disorders, and infections from intravenous opioid use.

Source: Electronic Surveillance System for the Early Notification of Community-Based Epidemics. Maryland Department of Health



Prescription Opioid Messaging at Healthcare Providers

Over time, more county residents have reported seeing information in their doctor's offices and pharmacies regarding the dangers of opioids.

