

Opioid-Related Data

Anne Arundel County, Including City of Annapolis Data as of June 25, 2019



2019 TOTAL OVERDOSES

This is a 25.3% decrease from the 580 overdoses YTD 2018.

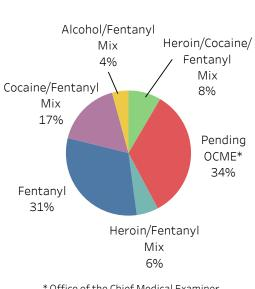


2019 FATAL OVERDOSES

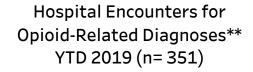
This is a 28.3% decrease from the 99 fatal overdoses YTD 2018.

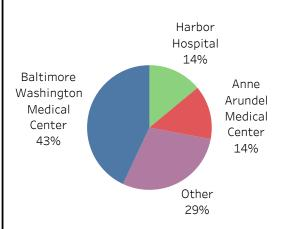
> Source: Anne Arundel County Police Department

Substances Involved in Fatal Opioid-Overdoses YTD 2019 (n=71)



* Office of the Chief Medical Examiner Source: Anne Arundel County Police Department





**Diagnoses include any Anne Arundel County resident ED visit related to opioid use other than overdose, e.g., withdrawal symptoms, mental health co-occurring disorders, and infections from intravenous opioid use. Source: Electronic Surveillance System for the Early Notification of Community-Based Epidemics. Maryland Department of Health

