

## **Opioid-Related Data**

Anne Arundel County, Including City of Annapolis Data as of March 5, 2019



146

## 2019 TOTAL OVERDOSES

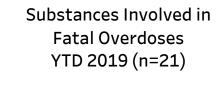
This is a 27.7% decrease from the 202 overdoses YTD 2018.

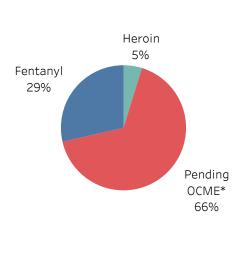


## 2019 FATAL OVERDOSES

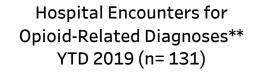
This is a 44.7% decrease from the 38 fatal overdoses YTD 2018.

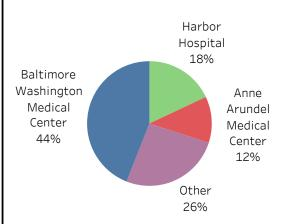
Source: Anne Arundel County
Police Department





\* Office of the Chief Medical Examiner Source: Anne Arundel County Police Department





\*\*Diagnoses include any Anne Arundel County resident ED visit related to opioid use other than overdose, e.g., withdrawal symptoms, mental health co-occurring disorders, and infections from intravenous opioid use. Source: Electronic Surveillance System for the Early Notification of Community-Based Epidemics. Maryland Department of Health

