

Opioid-Related Data

Anne Arundel County, Including City of Annapolis
Data as of November 5, 2019

Note: The data in this report are preliminary pending Office of the Medical Examiner review and may fluctuate week to week as toxicology reports



5 753

2019 TOTAL OVERDOSES

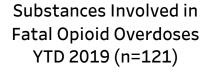
This is a 19.8% decrease from the 939 overdoses YTD 2018.

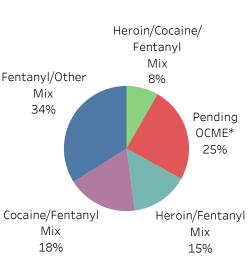
44 121

2019 FATAL OVERDOSES

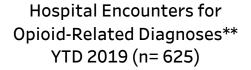
This is a 18.8% decrease from the 149 fatal overdoses YTD 2018.

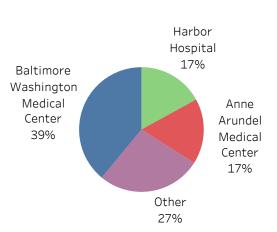
Source: Anne Arundel County Police Department



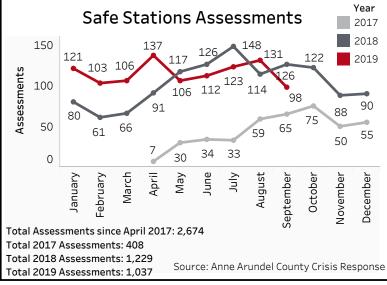


* Office of the Chief Medical Examiner Source: Anne Arundel County Police Department





**Diagnoses include any Anne Arundel County resident ED visit related to opioid use other than overdose, e.g., withdrawal symptoms, mental health co-occurring disorders, and infections from intravenous opioid use. Source: Electronic Surveillance System for the Early Notification of Community-Based Epidemics. Maryland Department of Health



All Opioid-Related Overdoses by Age

The rate of opioid overdoses is highest in those aged 25-34 years. Those aged 15-19 years were the only age group to see a decrease in overdoses from 2017 to 2018.

