

Opioid-Related Data

Anne Arundel County, Including City of Annapolis
Data as of November 27, 2018



984

2018 TOTAL OVERDOSES

This is a 0.2% increase from the 982 overdoses YTD 2017.

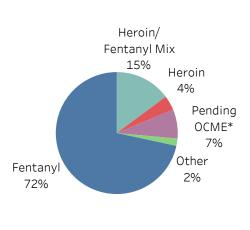


2018 FATAL OVERDOSES

This is a 12.3% increase from the 138 fatal overdoses YTD 2017.

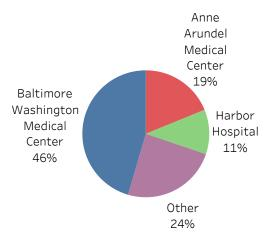
Source: Anne Arundel County
Police Department

Substances Involved in Fatal Overdoses YTD 2018 (n=155)



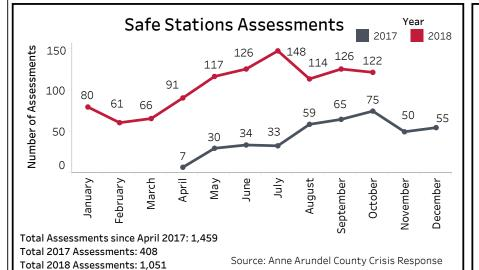
*OCME: Office of the Chief Medical Examiner Source: Anne Arundel County Police Department

Hospital Encounters for Opioid-Related Diagnoses** YTD 2018 (n= 781)



**Diagnoses include any Anne Arundel County resident ED visit related to opioid use other than overdose, e.g., withdrawal symptoms, mental health co-occurring disorders, and infections from intravenous opioid use.

Source: Electronic Surveillance System for the Early Notification of Community-Based Epidemics. Maryland Department of Health



Percentage Enrolled in Substance Use Treatment

Since July 1, 2018

85% of DOH*** Substance Use Assessments and Referrals

65% of DOH*** Overdose Survivors Outreach Services participants

70% of Road to Recovery Ordnance Road Correctional Center participants

Since April 2017

73% of Safe Stations clients

*** Anne Arundel County Department of Health
Program Information: www.denialisdeadly.org/treatment-recovery

