

Opioid-Related Data

Anne Arundel County, Including City of Annapolis Data as of October 30, 2018



903

2018 TOTAL OVERDOSES

This is a 1.4% decrease from the 916 overdoses YTD 2017.

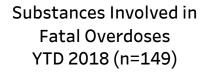


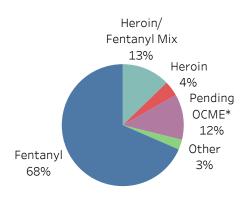
2018 FATAL OVERDOSES

This is a 13.7% increase from the 131 fatal overdoses YTD 2017.

> Source: Anne Arundel County Police Department

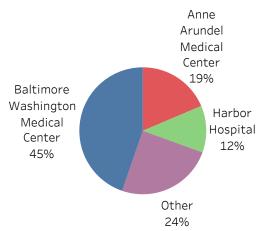
Total 2018 Assessments: 929





*OCME: Office of the Chief Medical Examiner Source: Anne Arundel County Police Department

Hospital Encounters for Opioid-Related Diagnoses** YTD 2018 (n= 720)



**Diagnoses include any Anne Arundel County resident ED visit related to opioid use other than overdose, e.g., withdrawal symptoms, mental health co-occurring disorders, and infections from intravenous opioid use. Source: Electronic Surveillance System for the Early Notification of Community-Based Epidemics. Maryland Department of Health

Safe Stations Assessments 150 Number of Assessments 117 100 75 61 66 59 55 50 33 34 September November Total Assessments since April 2017: 1,337 Total 2017 Assessments: 408 Source: Anne Arundel County Crisis Response

Percentage Enrolled in Substance **Use Treatment**

Since July 1, 2018

85% of DOH*** Substance Use Assessments

65% of DOH*** Overdose Survivors Outreach Services participants

70% of Road to Recovery Ordnance Road Correctional Center participants

Since April 2017

73% of Safe Stations clients

*** Anne Arundel County Department of Health Program Information: www.denialisdeadly.org/treatment-recovery

