

Opioid-Related Data

Anne Arundel County, Including City of Annapolis
Data as of October 16, 2018



872

2018 TOTAL OVERDOSES

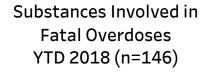
This is a 1.7% decrease from the 887 overdoses YTD 2017.

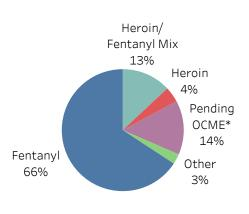


2018 FATAL OVERDOSES

This is a 17.7% increase from the 124 fatal overdoses YTD 2017.

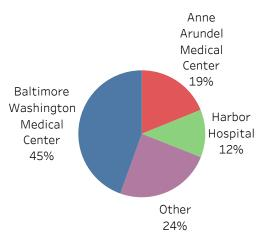
Source: Anne Arundel County
Police Department





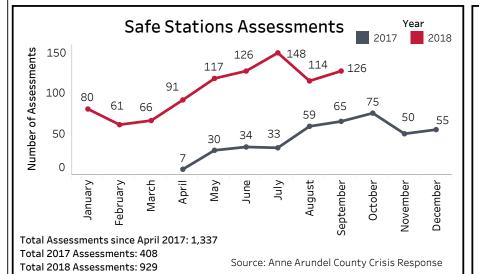
*OCME: Office of the Chief Medical Examiner Source: Anne Arundel County Police Department

Hospital Encounters for Opioid-Related Diagnoses** YTD 2018 (n= 690)



**Diagnoses include any Anne Arundel County resident ED visit related to opioid use other than overdose, e.g., withdrawal symptoms, mental health co-occurring disorders, and infections from intravenous opioid use.

Source: Electronic Surveillance System for the Early Notification of Community-Based Epidemics. Maryland Department of Health



Percentage Enrolled in Substance Use Treatment

Since July 1, 2018

85% of DOH*** Substance Use Assessments

65% of DOH*** Overdose Survivors Outreach
Services participants

70% of Road to Recovery Ordnance Road Correctional Center participants

Since April 2017

73% of Safe Stations clients

*** Anne Arundel County Department of Health
Program Information: www.denialisdeadly.org/treatment-recovery

