

Opioid-Related Data

Anne Arundel County, Including City of Annapolis
Data as of October 15, 2019

Note: The data in this report are preliminary pending Office of the Medical Examiner review and may fluctuate week to week as toxicology reports



697

2019 TOTAL OVERDOSES

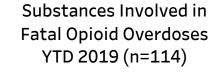
This is a 21.3% decrease from the 886 overdoses YTD 2018.

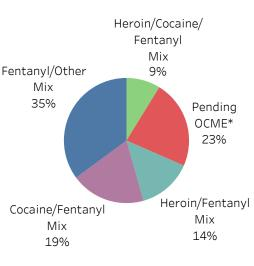
----- 114

2019 FATAL OVERDOSES

This is a 20.3% decrease from the 143 fatal overdoses YTD 2018.

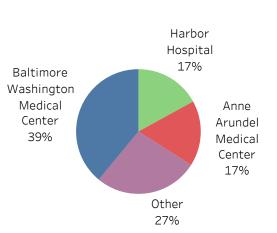
Source: Anne Arundel County Police Department



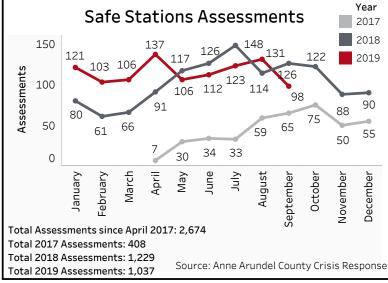


* Office of the Chief Medical Examiner Source: Anne Arundel County Police Department

Hospital Encounters for Opioid-Related Diagnoses** YTD 2019 (n= 584)



**Diagnoses include any Anne Arundel County resident ED visit related to opioid use other than overdose, e.g., withdrawal symptoms, mental health co-occurring disorders, and infections from intravenous opioid use. Source: Electronic Surveillance System for the Early Notification of Community-Based Epidemics. Maryland Department of Health



Source: Anne Arundel County Police Department

