

#### **Opioid-Related Data**

Anne Arundel County, Including City of Annapolis
Data as of August 3, 2021

Note: The data in this report are preliminary pending Office of the Medical Examiner review and may fluctuate week to week as toxicology reports are obtained.



546

## 2021 TOTAL OVERDOSES

This is a 7.6% decrease from the 591 overdoses YTD 2020.

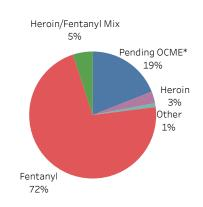


## 2021 FATAL OVERDOSES

This is a 1.0% increase from the 105 fatal overdoses YTD 2020.

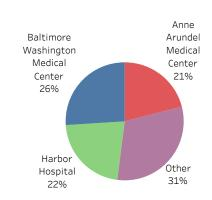
Source: Anne Arundel County and Annapolis Police Departments

# Substances Involved in Fatal Opioid Overdoses YTD 2021 (n=106)



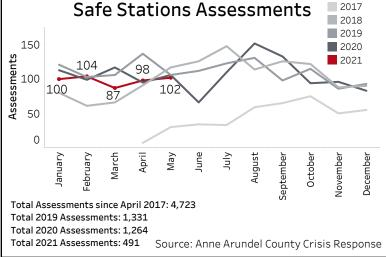
\* Office of the Chief Medical Examiner Source: Anne Arundel County and Annapolis Police Departments

### Hospital Encounters for Opioid-Related Diagnoses\*\* YTD 2021 (n= 327)



\*\*Diagnoses include any Anne Arundel County resident ED visit related to opioid use other than overdose, e.g., withdrawal symptoms, mental health co-occurring disorders, and infections from intravenous opioid use.

Source: Electronic Surveillance System for the Early Notification of Community-Based Epidemics. Maryland Department of Health



### Opioid Overdose Demographics, YTD 2021

