

Opioid-Related Data

Anne Arundel County, Including City of Annapolis
Data as of August 10, 2021

Note: The data in this report are preliminary pending Office of the Medical Examiner review and may fluctuate week to week as toxicology reports are obtained.

563

2021 TOTAL OVERDOSES

This is a 9.0% decrease from the 619 overdoses YTD 2020.

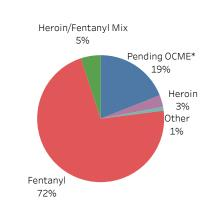


2021 FATAL OVERDOSES

This is a 4.4% decrease from the 113 fatal overdoses YTD 2020.

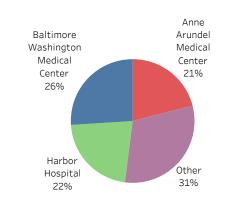
Source: Anne Arundel County and Annapolis Police Departments

Substances Involved in Fatal Opioid Overdoses YTD 2021 (n=108)

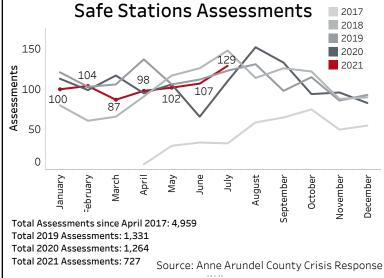


* Office of the Chief Medical Examiner Source: Anne Arundel County and Annapolis Police Departments

Hospital Encounters for Opioid-Related Diagnoses** YTD 2021 (n= 327)



**Diagnoses include any Anne Arundel County resident ED visit related to opioid use other than overdose, e.g., withdrawal symptoms, mental health co-occurring disorders, and infections from intravenous opioid use. Source: Electronic Surveillance System for the Early Notification of Community-Based Epidemics. Maryland Department of Health



Opioid Overdose Demographics, YTD 2021 Black Males White Females Black Females Overdoses per 10,000 population Black males have the highest rate of 15 opioid overdose of any race/sex category in Anne Arundel County. 11.9 All Overdoses 10 ■ Fatal Overdoses 5.6 5 3 1 3 1 2.8 Source: Anne Arundel County and Annapolis Police Departments

